# BORN TO BE MORE.

ISUZU

45 A P

mu-X

THE NEW



### EVERYTHING YOU WANT AND MORE.

isuzu

Model shown is a 4x4 Automatic

Life is an adventurous drive - exciting, exhilarating but demanding and exacting at the same time. You need the capability to exceed all expectations, meet all challenges and yet deliver with panache. And when you go out on this journey, you need more than just muscle by your side - like the new ISUZU mu-X.

A supremely capable SUV, built tough with the muscle to match the most grueling environment, and yet with the most generous heart - a sanctuary for you and your family. A versatile machine, with a contemporary design inspired by the grace, grandeur and majesty of the eagle. Are you ready to experience the thrilling blend of capability and comfort?



ALL MUSCLE. ALL HEART.

### MORE THAN MAGNIFICENT.

1541211

Model shown is a 4x4 Automatic

The eagle is a true embodiment of freedom and ascendancy, soaring high above the sky with a majestic presence that inspires awe and admiration. The new mu-X takes design cues from the powerful and dominating eagle that adds to its commanding presence on and off the road. The Front Grille and Headlamps, with their sharp lines create an aura of an all-penetrating gaze. The Bi-LED Auto-levelling Projector Headlamps with LED DRL and a Guide Strip projects a powerful white light with long range to keep you focused on what's ahead. The newly crafted diamond cut Alloy Wheels, Shark-fin Antenna, LED Rear Position Lamps and crisp lines that flow from the front to the rear showcase a muscular yet aerodynamic machine.



Eagle - inspired Design

Bi-LED Auto-levelling Headlamps with DRL



Dual - tone Spoiler and Shark - fin Antenna

### DOMINATE WITH MORE.

1511211

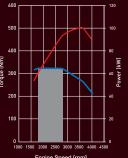
mu×

Model shown is a 4x4 Automatic

The engine in the new mu-X builds upon the legacy and learnings of the last 100 years of ISUZU; which gives the powertrain its unmatched capability.

The 1893 cm<sup>3</sup> (1.9 L) Ddi VGS Turbo Hi-Power engine offers 120 kW (163 PS) of power with a flat torque curve that gives the mu-X its formidable performance and total control for you on the highways. Its advanced anti-friction induction hardened cylinder bores, heavy-duty steel timing chain and graphite coated pistons all work in tandem to create a highly durable and reliable engine that delivers on all your expectations. Now dominate any kind of terrain, anywhere.

Flat Torque Curve



Engine Speed [rpm]



**Advanced Anti-friction Induction** Hardened Cylindrical Bores



Heavy - duty Steel Timing Chain



Diamond-like Carbon-coated Pistons and Injectors



**Sequential Shift** Automatic Transmission

ISUZU Ddi Hi-Power Engine

### MORE METTLE FOR YOUR PASSIONS.

Available in 4x2 and 4x4 variants

Model shown is a 4x4 Automatic

MUX

Wherever your passions may take you, the mu-X is engineered to drive you there. Thanks to the 'Shift-on-the-fly' 4x4 select dial with low and high range, the transition from street to off-road driving is seamless, making you an unstoppable force. With excellent ground clearance and superior approach, departure and breakover angles, the mu-X has the capability to confidently get you in and out of just about anywhere. It is also equipped with a double-wishbone front suspension, a heavy duty gearbox and a wide track with a long wheel base for extra stability, and front steel underbody plate for protection, so that you have more than enough muscle to take on even the most challenging terrains.

Underbody Steel Skid Plate

'Shift-on-the-fly' 4x4 Select Dial for Fingertip Terrain Control

Off-Roading Prowess\*\*

Front Independent Double Wishbone Coil Suspension with Stabilizer Bar

Heavy - duty Ladder Construction Chassis



#### MORE TO RELY ON.

Model shown is of 4x4 Automatic



Driver, front passenger, front side and full length curtain

Confidently challenge any road or weather conditions because the new mu-X is more than prepared to protect you. The high tensile steel body with tailor-welded blanks and crumple zones with anti-intrusion bars create a protective cocoon for you and your family. To give you a more controlled drive, the new mu-X comes with Hill-Descent Control (HDC), to keep you sure-footed on every adventure. It packs an array of active safety features like Electronic Stability Control (ESC), Traction Control System (TCS), 4- Channel 4-Sensor Anti-Lock Brake System (ABS) with Electronic Brakeforce Distribution (EBD). On the other hand, front seat belts with pre-tensioners and load limiters, and 3 ISOFIX child seat anchorages make for a comprehensive passive safety system. And for adverse scenarios a 6-Airbag system ensures protection for you and your family.



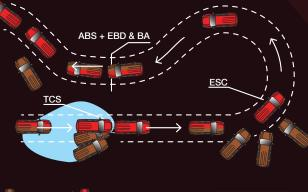
High Tensile Steel Body Construction with Tailor-welded Blanks and Side Anti-intrusion Bars



**Rear Parking Assist Camera** 

All-wheel Disc Brakes









### MORE SPACE FOR EVERYTHING.

Model shown is of 4x4 Automatic

It's a crowd-pleaser outside but on the inside, it's a family-pleaser through and through. The new mu-X is a spacious 7-seater with a supremely comfortable interior, now reimagined in a luxurious black avatar. The new soft pad dashboard and trims add a touch of refinement and the ergonomics of the twin-cockpit design make the controls easily accessible to the driver and the front passenger. While the Quilted Leather Seats, adjustable head-rests and other creature comforts keep you cozy inside, the penta-link rear suspension adds to the comfort on long drives. A unique feature of the mu-X is the spacious and comfortable third row with an easy ingress and egress made possible by a quick one-touch tumble second-row seat. The mu-X is not just luxurious on seating space but is also versatile with a range of storage spaces. All in all, the new mu-X feels as good as it drives.



Spacious and Comfortable Seating with Premium Quilted Leather Seats for 7 People







Flexi Seating Options



## MORE CONTROL AT YOUR FINGERTIPS.

The new mu-X is designed in a way that the comforts of your home ride with your family. Step in and begin your journey effortlessly with the Passive Entry and Start Stop System. The 6-way power adjustable driver seat offers you a relaxed driving position with the slide of a switch. The newly designed 3D instrument cluster with chrome rings displays clear and concise data, ensuring you're well informed. And while you are at it, enjoy your home theatre on wheels with a 8-speaker live surround sound. So now, take those family outings to a whole new level with the amplified comfort and convenience of the new mu-X, all at your fingertips.



6-Way Power Adjustable Driver Seat

Start and Stop Button



PESS (Passive Entry and Start System)



and Cruise Control



Cabin Cooling Vents for All Three Rows



Climate Control AC



3D Electro-luminescent Meters with Multi-information Display



### ALL YOU NEED. AND MORE.

Hide


Sporty Lava Black Interiors

Model shown is of 4x4 Automatic



#### MORE LIKE YOU.

Choose from the whole range of accessories designed for the new ISUZU mu-X to make it even more stylish and personalised.







#### **AN UNSTOPPABLE ZEST**

A true icon of Japanese automotive engineering, ISUZU is bolstered by a legacy that spans over a hundred years. With operations in over 25 countries, it is a true global brand that is coveted in over 100 countries worldwide. Manufactured with the promise of 'engineered for life', today the ISUZU name is synonymous with reliability, durability and long lasting vehicles. Renowned for their fuel efficiency, ISUZU vehicles are also powerful and adventurous to the core. Staying true to this philosophy, ISUZU has grown into a brand that is adored not just by adventure seekers but also by those who believe in superior automotive engineering and unmatched style in their vehicles.

The new ISUZU mu-X too embodies this promise and offers you something that no other vehicle can offer; the freedom to go on any adventure you choose while also giving your family the best in safety and comfort. So, no matter what your passions and pursuits are, with **ISUZU** you **NEVER STOP**.

#### **SUZU** NEVER STOP

#### SPECIFICATIONS & FEATURES

#### SPECIFICATIONS

ENGINE	
Туре	4 Cylinder, Common Rail, VGS Turbo Intercooled Diesel
Engine Displacement	1898 cm³ (cc)
Max Power	120 kW (163 hp) @ 377 rad/s (3600 rpm)
Max. Torque	360 Nm @ 209-262 rad/s (2000-2500 rpm)
Cylinder head	ISUZU-patent special aluminium alloy with double-walled water jacketing
Cylinder block	Cast iron upper with advanced anti-friction
	induction-hardened cylinder bores, cast alloy lower
Valve train	Heavy-duty steel chain-driven dual overhead camshafts
	(DOHC), roller rockers, 4 valves per cylinder
Fuel injection	Electronic high pressure common-rail diesel-direct injection (Ddi)
Air induction	Intercooled Variable Geometry System (VGS)
Pistons	Diamond-like carbon-coated pistons and injectors
Emission level	Bharat Stage VI
TRANSMISSION	
Туре	Automatic with Sequential Shift & Brake Shift Lock
	Electronically controlled with Adaptive Grade Logic &
	fuel-saving Lock-up Torque Converter
	ightarrow Adaptive Grade Logic Control: holds gear in varied-gradient
	ascents, selects gear on steep descents to hold speed with
	engine braking
	ightarrow Uphill & Downhill Drive Control (transmission based)

4x4 system	"Terrain Command" control with 'shift-on-the-fly' 2-high
Drivetrain system	Electronic Stability Control (ESC) & Traction Control System (TCS)
CHASSIS	
Frame	Separate, full-length heavy-duty ladder construction chassis
Front suspension	Independent, Double wishbone, coil springs, gas shock absorbers, stabiliser bar
Rear suspension	Penta-link coil suspension, gas shock absorbers, stabiliser bar
AXLES	
Front	Independent. 4x4: fully floating with outer CV & inner double offset joints
Rear	Rigid semi-floating banjo with hypoid final drive
STEERING	
Туре	Speed-sensitive variable capacity power-assisted rack & pinion system
Adjustment	Tilt-adjustable steering wheel
BRAKES	
Туре	Power-assisted via 266 mm (10.5 inch) servo unit
	4-Channel 4-Sensor Anti-Lock Brake System (ABS) with
	Electronic Brakeforce Distribution (EBD) &
	Emergency Brake Assist (EBA)
Front	300 mm dia ventilated front disc with twin-pot calipers
Rear	318 mm dia ventilated rear disc
WHEELS	
Rim	18 x 7) - 33, Diamond-cut Alloy
Tyre	255 / 60 R18
Full-size alloy spare wheel	
CAPACITY	
Seating	7 persons
Fuel Tank	55 L capacity High Density Polyethylene (HDPE) tank

#### UTILITY SPACE

2 <sup>nd</sup> & 3 <sup>rd</sup> row folded flat	1830 L
3 <sup>rd</sup> row folded flat	878 L
Behind 3 <sup>rd</sup> row	235 L
PERFORMANCE	
Min. Turning Radius	5.8 m
Max. Gradeability	4x2 mode 25°
	4x4 mode30°

#### FEATURES

#### SAFETY & SECURITY

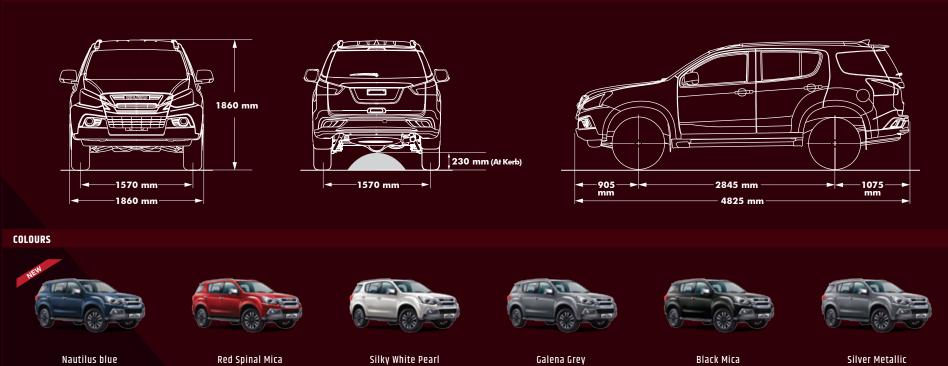
4-Channel 4-Sensor Anti-Lock Brake System (ABS) with Electronic Brakeforce Distribution (EBD)
Emergency Brake Assist (EBA)
300 mm Front Ventilated Disc Brakes with Twin-pot Calipers
318 mm Rear Ventilated Disc Brakes
Electronic Stability Control (ESC)
Traction Control System (TCS)
Hill Descent Control (HDC)
6 Airbags : Driver, front passenger, front side and full length curtain
Pre-tensioners with load limiters for front seat belts
3-point retractable seat belts for all seating positions
Emergency locking retractor (ELR) for all seat belts
3 ISOFIX childseat anchorage for 2 <sup>nd</sup> row seats
Automatic door lock release on airbag deployment
High tensile steel body construction with tailor-welded blanks
Anti-intrusion bars inside side doors
Child-proof rear door locks
Rear parking assist camera
Engine immobilizer
Anti-theft alarm system
Driver & passenger seat belt warning
Audible & visual headlight-ON & parking light-ON warning

Rear window demister with timer
High Density Polyethylene (HDPE) fuel tank
Centre high mount LED stop lamp
Collapsible steering column
PROTECTION
Under-front steel plate skid/splash shield
Steel plate sump guards
Steel plate transfer protector#
Steel plate on leading edge of fuel tank
Fuel tank fire protector
EXTERIOR STYLE
Eagle-inspired sharp & muscular exterior design
Bi-LED projector headlamps with auto-levelling
LED rear position lamps
Sharp & sleek headlamp & taillamp design
Recessed front fog lamps with chrome garnish
LED Day-time Running Lights (DRL) & light guide integrated in headlamps
Two-tone metallic grey-body coloured front & rear bumpers
Multi-spoke diamond-cut alloy wheels
Double slat chrome radiator grille
Double slat chrome radiator grille Chrome door handles
Chrome door handles
Chrome door handles Chrome tailgate garnish
Chrome door handles Chrome tailgate garnish Chrome fold-in power door mirrors with integrated turn indicators
Chrome door handles Chrome tailgate garnish Chrome fold-in power door mirrors with integrated turn indicators Aluminium side steps
Chrome door handles Chrome tailgate garnish Chrome fold-in power door mirrors with integrated turn indicators Aluminium side steps Shark-fin antenna with gun-metal finish
Chrome door handles Chrome tailgate garnish Chrome fold-in power door mirrors with integrated turn indicators Aluminium side steps Shark-fin antenna with gun-metal finish Wrap-around rear glass - quarter glass & rear windshield
Chrome door handles Chrome tailgate garnish Chrome fold-in power door mirrors with integrated turn indicators Aluminium side steps Shark-fin antenna with gun-metal finish Wrap-around rear glass - quarter glass & rear windshield Roof rails (max. load capacity 60 kg)
Chrome door handlesChrome tailgate garnishChrome fold-in power door mirrors with integrated turn indicatorsAluminium side stepsShark-fin antenna with gun-metal finishWrap-around rear glass - quarter glass & rear windshieldRoof rails (max. load capacity 60 kg)Dual-tone rear spoiler
Chrome door handles Chrome tailgate garnish Chrome fold-in power door mirrors with integrated turn indicators Aluminium side steps Shark-fin antenna with gun-metal finish Wrap-around rear glass - quarter glass & rear windshield Roof rails (max. load capacity 60 kg) Dual-tone rear spoiler INTERIOR STYLE

Soft pad on all side door armrests, door trims & front floor console armrest	Coat hooks on
Premium finish dashboard with soft-touch panels	Cargo net hook
Leather wrapped steering wheel	COMFORT & COM
Piano black finish on gear shift bezel	Climate contro
Chrome finish on side doors inner levers, gear shift bezel, front console cup holders & air vent knobs	Cabin cooling v
Bright silver finish on shift-on-the-fly 4x4 knob*, steering, auto AC console & IP center console	Separate blowe
Premium Barleycorn Guilloche finish on door inserts	Pollen and fine
SEATING	All power wind
Front anatomically designed bucket seats	Passive Entry 8
6-way power adjustable driver seat	Central locking
60:40 split 2 <sup>nd</sup> row seats with fold away centre arm rest	Power-adjusta
One-touch fold & tumble 2 <sup>nd</sup> row seats	Cruise control s
50:50 split-fold 3 <sup>rd</sup> row seats	Integrated 22.8
One-touch fold 3 <sup>rd</sup> row seats	Bluetooth and
Flat-fold 2 <sup>nd</sup> & 3 <sup>rd</sup> row seats	"Live Surround
Adjustable headrests for all seats, including centre seat	(front dash, fro
IN-CABIN STORAGE	Tilt-adjustable
Glovebox with light	Steering wheel
Upper utility box on IP	3D Electro-lum
3 Power outlets-IP centre console, upper utility box & rear cargo area	"Terrain Comm
3 USB ports-IP centre console, entertainment system & 2 <sup>nd</sup> row floor console	Windscreen wi
Dual-purpose driver and front passenger cup holder tray	Rear window w
IP with two retractable cup holders-cum-utility boxes	Day/night inte
Overhead console with twin map lights & flip-down sunglasses holder	Sun visors with
Front floor console with two cup holders	A-pillar assist-
2 <sup>nd</sup> row armrest with two cup holders	Roof mounted
Front & Rear door storage with bottle holders	Fixed C-pillar a
3 <sup>rd</sup> row trims with cup holders	Height-adjusta
3 <sup>rd</sup> row floor console with cubby hole	Premium carpe

Coat hooks on 2nd row assist grips	
Cargo net hooks in cargo area	
COMFORT & CONVENIENCE	
Climate control air-conditioning with integrated heater & demister	
Cabin cooling vents for all 3 rows of seats	
Separate blower control for rear seats	
Pollen and fine particle air filter	
All power windows with driver side one-touch down/up & delay closing	
Passive Entry & Start System (PESS)	
Central locking with keyless entry	
Power-adjustable & power-foldable door mirrors with turn indicator lights	
Cruise control system	
ntegrated 22.8 cm (9 inch) touchscreen entertainment system with Android Auto, Apple CarPlay,	
Bluetooth and wireless connectivity	
'Live Surround Sound" roof-mounted sound system with 8 speakers	
(front dash, front doors, rear doors and roof)	
Tilt-adjustable steering wheel with power steering	
Steering wheel with easy-select cruise and audio controls	
3D Electro-luminescent meters with Multi-Information Display (MID) & chrome rings	
'Terrain Command" 4x4 select dial with 2-High,4-High and 4-Low range*	
Windscreen wipers with variable intermittent sweep modes	
Rear window wiper	
Day/night interior rear view mirror	
Sun visors with vanity mirror (co-driver side) and ticket retaining strap (driver side) Fixed	
A-pillar assist-grips for 1st row	
Roof mounted retractable door assist-grips for 1st & 2nd rows	
Fixed C-pillar assist-grips for 3rd row	
Height-adjustable upper mounts for front seat belts	
Premium carpet mats with safety locking clips (driver side) & foot protection guide (3rd row)	
+ and a fear to the second	

\*only for 4x4 variant



Disclaimer-Isuzu Motors India Pvt. Ltd. ("Isuzu") reserves the right to alter or discontinue any specification or any detail of the vehicle (including interiors or approved genuine accessories) without any prior information/notice to existing or prospective customers. In specifications and all details provided are authentic as on the date\* of the printing/publication of this information. Kindly check with Isuzu Dealers for the latest/updated information on the specifications and/or any other details including details of vehicle prior and approved genuine accessories. There could be slight variations in the colour of the actual vehicle body/interiors/genuine approved accessories and the colour seen in the printed photos. Kindly contact your nearest Isuzu Dealers for details of approved genuine accessories and not to use any non-genuine fitments. Please contact our dealers for details of approved genuine accessories and not to use any non-genuine fitments. All our vehicles manufactured after 1<sup>st</sup> April 2020 are compliant with Bharat Stage VI (BS VI) emission norms.

For feedback / enquiry

Toll Free Number 1800 419 9188

9 a.m. - 6 p.m.

3 yr. / 1 0 0 0 0 0 km

Warranty

\*CONDITIONS APPLY

1800 419 4002

#### DIMENSIONS

#### ISUZU Motors India Private Limited.

9th Floor, Prestige Centre Court - Office Block, Vijaya Forum Mall, No. 183, N.S.K. Salai, Vadapalani, Chennai – 600 026, Tamil Nadu, India.

Toll Free No.:1800 4199 188



For more information visit: www.isuzu.in | www.isuzumux.in